

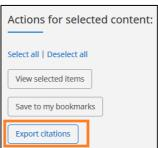


Exporting References from Cambridge University Press Journals to EndNote using direct export

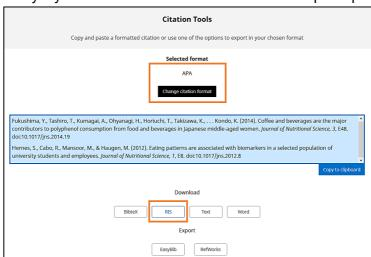
1. Mark the references you wish to save.



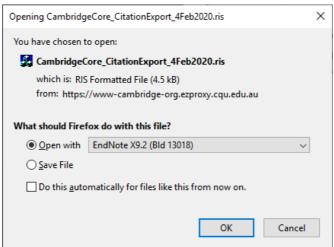
2. Click on Export Citations at under Actions for selected content the bottom of the left hand menu of search limits



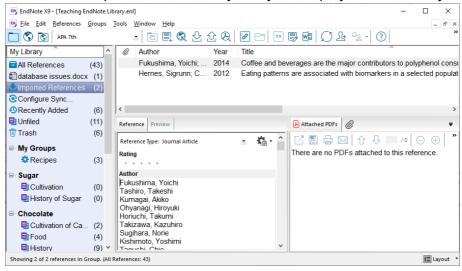
3. Select the citation style you need to use then click RIS in the Export options.



4. Open the file with EndNote.



5. The references will be imported automatically. They will display in the Recently Added group...



Please note: Due to the structure of certain database records, information may occasionally be imported into incorrect fields within your EndNote library. These need to be edited manually.

If you have any difficulties downloading references, contact the Library via tesac@cqu.edu.au