

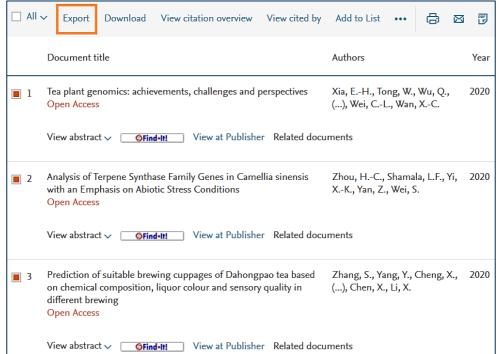
CQuniversity AUSTRALIA

DIRECT EXPORT FROM SCOPUS

BE WHAT YOU WANT TO BE cqu.edu.au


Exporting References from Scopus to EndNote using direct export

1. Mark the references you wish to export records for.

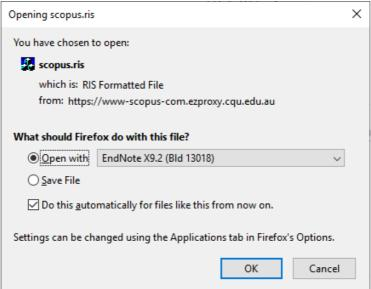


2. Click Export

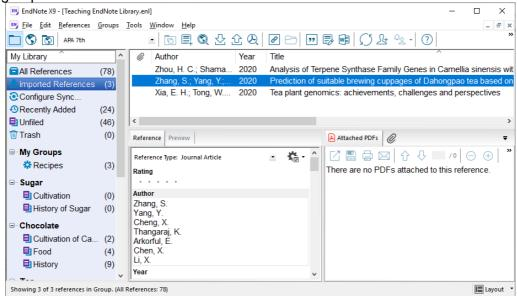
3. Select RIS format (EndNote, Reference Manager) in the Export document settings



4. Open the file with EndNote.



5. The references will be imported automatically. They will display in the Recently Added group..



Please note: Due to the structure of certain database records, information may occasionally be imported into incorrect fields within your EndNote library. These need to be edited manually.

If you have any difficulties downloading references, contact the Library via tasac@cqu.edu.au